

TRASER 6

Technische Fiche



TRASER 6

Technische Fiche

1 TRASER-6

TRASER-6: Rapid fitting



We present the fastest, most convenient and safest fitting system on the market. You won't need any tools to fit your hangers. It won't even take you any time. Fitting Traser 6 is child's play. Try it, you'll be surprised.

> Maximum problem-free adjustment and precision.

A Ø18mm hole provides access to all adjustments. Our adjustment screws never penetrate the back of the furniture.

> Maximum safety.

Nominal capacity of 65 kgs. per hanger*. EN 15939 on A setting.

> Maximum simplicity.

By just turning the lever 180°, you will perceive the sensation of safety which our hanger's anchoring system provides.

> Active safety version

It is mounted like the standard TRASER-6 hanger and impedes any involuntary removal of top hanging cabinets.

TRASER-6 Cabinet hanger, Rapid fitting

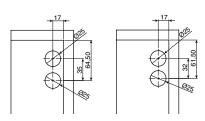
	With active security	Standard	Ð
Left	624.215.034	624.200.032	100
Right	624.315.031	624.300.036	100






Depth adjustment Up to 18mm both at the front and back, in this case, without any need to drill the back of the furniture.

Height adjustment Up to 18mm with a Phillips® No.2, Ø6 screwdriver or a Pozidriv® No.2, Ø6.





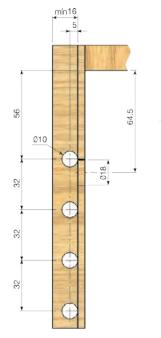
* To achieve a nominal capacity of 65kg a Ø3.5x20 screw has to be screwed into the indicated fixing hole.

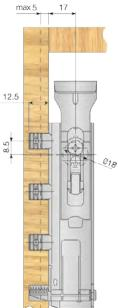




> TRASER-6 active safety version

> Rear drilling pattern









> Maximum problem-free adjustment and precision.

A Ø18mm hole provides access to all adjustments. Our adjustment screws never penetrate the back of the furniture.

> Maximum safety.

Nominal capacity of 65 kgs. per hanger. EN 15939 on A setting.

The dowels have an additional feature. They have fixing holes for additional screwing. They only need to be used when applying extremely high loads.

> Maximum simplicity.

Fixing is done on the side of the cabinet. You just have to screw one 3.5×20 screw into the fixing hole.

> Active safety version

It is mounted like the standard TRASER-6 hanger and impedes any involuntary removal of top hanging cabinets.

> TRASER-6 active safety version



> Disassembly See end of chapter



TRASER-6 Cabinet hanger, Knock-in fitting.

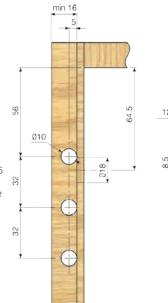
	With active security	Standard	Ð
Left	624.015.033	624.000.031	100
Right	624.115.030	624.100.035	100



Depth adjustment Up to 18mm both at the front and back, in this case, without any need to drill the back of the furniture.



Height adjustment Up to 18mm with a Phillips® No.2, Ø6 screwdriver or a Pozidriv® No.2, Ø6. Both adjustments through the same 18mm diameter hole.



> Rear drilling pattern

12.5 12.5 07.8

Rear drilling pattern for active safety version. Two possibilities.

DU PONT BV I Bouwelven 16 I B - 2280 Grobbendonk I 03 464 00 91 I info@du-pont.be I www.du-pont.be





TRASER-6: Screw fitting



For those who prefer the traditional fixing system, we present the screw fitting system. The hanger can be fitted on both sides, left or right.

> Maximum problem-free adjustment and precision.

A $\emptyset18\text{mm}$ hole provides access to all adjustments. Our adjustment screws never penetrate the back of the furniture.

> Maximum safety.

Nominal capacity of 65 kgs. per hanger. EN 15939 on A setting.

> Maximum simplicity.

Fixing is done on the side of the cabinet. You just have to screw three 3.5 x 20 screw into the fixing hole.

> Active safety version

It is mounted like the standard TRASER-6 hanger and impedes any involuntary removal of top hanging cabinets.

> TRASER-6 active safety version



TRASER-6 screw active safety version

> Disassembly See end of chapter

TRASER-6 Cabinet hanger, Screw fitting.

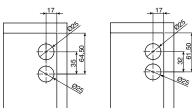
With active security	Standard	B
624.415.035	624.400.033	100



Depth adjustment Up to 18mm both at the front and back, in this case, without any need to drill the back of the furniture.

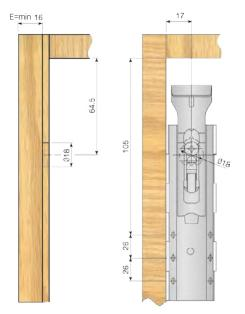


Height adjustment Up to 18mm with a Phillips® No.2, Ø6 screwdriver or a Pozidriv® No.2, Ø6. Both adjustments through the same 18mm diameter hole.



Rear drilling pattern for active safety version. Two possibilities.

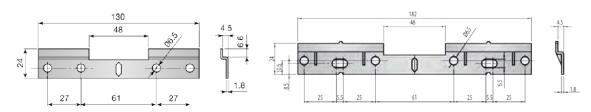
> Rear drilling pattern





TRASER-6: Standard accessorioes





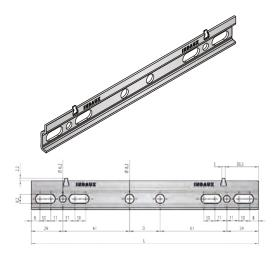
Bag of accessories.

length of wall mounting plate (mm.)		Ø
130	630.800.100	200
182	630.801.102	200

Each bag contains 1 wall mounting plate, 4 plastic Ø8X40 plugs and 4 Ø4.5X35 screws.

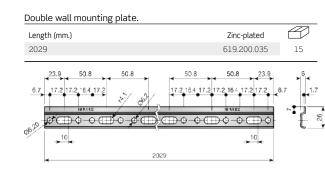
Oval holes´ double plate			-	130 48	-	4,5
Length (mm.)	Zinc-plated	Ø		Â	\oplus	
130	621.950.033	15	9,5	Ψ		1.8
			24	64	24	-1120

Double wall mounting plate.			
Length (mm.)	L	Zinc-plated	Ø
200	158	619.015.036	150
250	208	619.020.032	150
300	258	619.025.035	150
350	308	619.030.031	100
400	358	619.035.034	100
450	408	619.040.030	100
500	458	619.045.033	52
550	508	619.050.036	52
600	558	619.055.032	52
650	608	619.060.035	52
700	658	619.065.031	52
750	708	619.070.034	52
800	758	619.075.030	52
900	858	619.085.036	40
1000	958	619.095.035	40
1200	1158	619.115.033	32
1350	1308	619.130.035	32



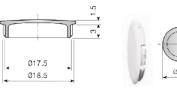








Cover					
		Ø25 mm.	Ø	Ø18 mm.	
White	RAL 9001			961.618.000	5.000
White	RAL 9003	530.400.006	2.000		
Nickel		530.400.065	1.000	961.618.066	5.000
Shiny Si	lver			961.618.501	5.000
Gray	RAL 7040	530.400.312	2.000		
Anthrac	titeRAL 7043			961.618.313	5.000





Cover Ø18 mm.

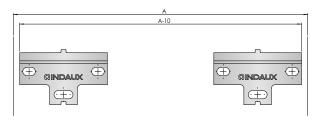
Cover Ø25 mm.

TRASER-6: Active safety accessorioes (can also be used with the standard system)

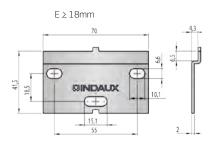
Active safety wall mounting plate



E 2 16mm



Side adjustment 10mm. A: Distance between cabinet sides. *The screws must have ridged head.

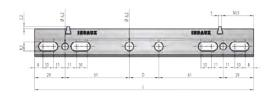




Double wall mounting plate.

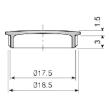
Boable Hattineanting plater			
Length (mm.)	L	Zinc-plated	ß
200	158	619.015.036	150
250	208	619.020.032	150
300	258	619.025.035	150
350	308	619.030.031	100
400	358	619.035.034	100
450	408	619.040.030	100
500	458	619.045.033	52
550	508	619.050.036	52
600	558	619.055.032	52
650	608	619.060.035	52
700	658	619.065.031	52
750	708	619.070.034	52
800	758	619.075.030	52
900	858	619.085.036	40
1000	958	619.095.035	40
1200	1158	619.115.033	32
1350	1308	619.130.035	32

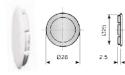




Cover

	Ø25 mm.	Ø	Ø18 mm.	P
RAL 9001			961.618.000	5.000
RAL 9003	530.400.006	2.000		
	530.400.065	1.000	961.618.066	5.000
er			961.618.501	5.000
RAL 7040	530.400.312	2.000		
eRAL 7043			961.618.313	5.000
	RAL 9003 er RAL 7040	RAL 9001 RAL 9003 530.400.006 530.400.065 er RAL 7040 530.400.312	RAL 9001 2.000 RAL 9003 530.400.006 2.000 530.400.065 1.000 er 2.000 2.000 RAL 7040 530.400.312 2.000	RAL 9001 961.618.000 RAL 9003 530.400.006 2.000 530.400.065 1.000 961.618.066 er 961.618.001 961.618.001 RAL 7040 530.400.312 2.000





Cover Ø18 mm.

Cover Ø25 mm.

Disassembly Traser 6 with active safety To unlock the active safety feature, set both adjustments to the máximum as shown in the images.



